



### **ACTIVESORB CX**

Refillable inserts with steam activated granular activated carbon

Item#

SXP-1058: 10" slim line Activesorb CX refill SXP-2058: 20" slim line Activesorb CX refill SXP-1058BB: 10" big blue Activesorb CX refill SXP-2058BB: 20" big blue Activesorb CX refill

#### **Overview**

A high activity granular activated carbon manufactured by steam activation of selected coconut shells. Our carbon is superior to other granular carbon as it does have some catalytic properties and provides limited Chloramine removal capabilities.

### **Benefits**

Highly effective in the removal of:

- 1. Suspended solids (≤ 5 micron)
- 2. Bad taste, odors and color
- 3. Turbidity

1	Catalytic activation	Steam		
2	Moisture content	3% (max)		
3	Surface area (BET)	1100 m²/g		
4	Apparent density	522 kg/m <sup>3</sup>		
5	lodine #	1100 m²/g		

- 4. Chlorine and Chlorine By-Products
- 5. Chloramines (limited)
- 1. Process of carbon to make catalytic
- 2. The higher the moisture content the less adsorption of the carbon. Ideal carbon typically has less than 5% moisture content.
- 3. Measures the pore size and volume. The greater the number the higher the level of adsorption. (SEE DEFINITION BELOW)
- 4. Measures the weight of a fixed volume of carbon. Higher apparent density provides greater volume activity; indicates a better-quality.
- 5. Measures the surface area of the carbon granule. The higher the number the greater the level of adsorption.

## **Installation and Operational tips**

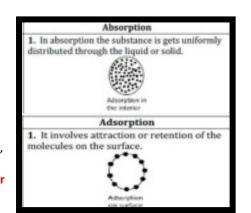
Install vertically so bowls hang down

Allow 2-1/2" clearance below the cartridge for easy cartridge replacement Make sure O-ring on bowl is sufficiently lubricated

After installation, follow label instructions for flushing the carbon prior to use Installation of a sediment filter is recommended in front on the filter. 0.5-micron sediment filter for ice machines and espresso equipment. 1-5-micron sediment filter (based on water quality) for other kitchen equipment

When flow becomes too slow or restricted, first try replacing sediment filter If carbon test shows no traces of Chlorine and flow becomes too slow or restricted, try replacing sediment filter.

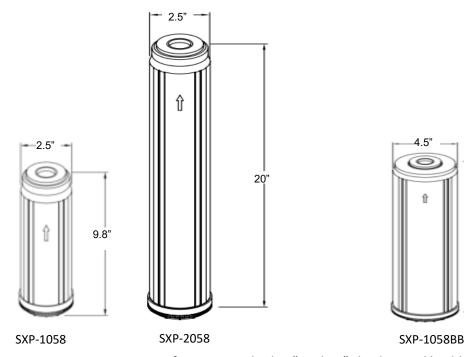
Carbon should ALWAYS be changed annually even if no traces of Chlorine appear in testing to avoid cross contamination from bacteria growth.

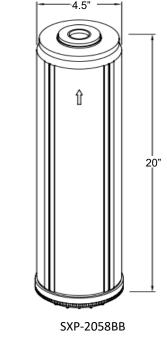


## **Performance**

\* Chlorine capacity

Item #	Item Description	GPM	Gallons		
SXP-1058	10" slim line Activesorb CX refill	2.0	12,000		
SXP-2058	20" slim line Activesorb CX refill	3.0	20,000		
SXP-1058BB	10" big blue Activesorb CX refill	4.0	25,000		
SXP-2058BB	20" big blue Activesorb CX refill	5.0	60,000		





Inserts fit most standard 10" and 20" slim line and big blue housings

# **Specifications**

Minimum Operating Temperature: 40° F/ 4° C
Maximum Inlet Temperature: 100° F/ 37.8° C
Minimum Operating Pressure: 20 psig / 1.38 bar
Maximum Operating Pressure: 80 psid / 5.52 bar

This product is for commercial use only and must be installed and maintained according to manufacturer's guidelines.

Do not use on water that is microbiologically unsafe or of unknown his quality without adequate disinfection before or after the system

## **Limited Liability**

Replacement filter cartridges are warranted for defects in material and workmanship only. Service life of replacement filter cartridges varies significantly with local water conditions and volume and thus cannot be warranted. Furthermore, if used with a membrane, separation of membranes are equally susceptible to feedwater conditions (e.g. presence of iron, alum and silica) and shall be warranted only for defects in construction. Failure due to fouling, hydrolysis, oxidation or other damage caused by the local water conditions is not covered under warranty.

9.8"

# **Shipping details**

			Weight	Length	Width	Height
Item#	Item Description	Case count	(lbs.)	(inches)	(inches)	(inches)
SXP-1058	10" Slim line Activesorb CX refill	20	32	10	12	22
SXP-1058BB	10" Big blue Activesorb CX refill	6	32	10	12	22
SXP-2058	20" Slim line Activesorb CX refill	9	32	10	12	22
SXP-2058BB	20" Big blue Activesorb CX refill	6	32	10	12	22



The filter cartridge is tested and certified by WQA against NSF/ANSI Standard 42 for material safety requirements only.



Gilbert, AZ 85298 (480) 530-7151 ext. 1 www.Scalexpro.com